

PLASTIC WELDING

Plastic Fabrication

2019/2020



Extrusion and hot-air hand welders

The right choice for the specialist

www.leister.com

We know how.





Dear Leister customers

The selection of machines and equipment greatly influences the quality and success of your work. That is why we offer solutions that you can always count on and with which you are guaranteed to be able generate added value.

Our goal is to exceed your expectations. All of our devices and machines are designed and produced in Switzerland, because for us, quality and innovation are the highest priority. We have more than 70 years of experience in the fields of plastic welding and industrial process heat applications, and are constantly expanding this. Through direct contact with you in your workshop, at the construction site and through social media, we collect the necessary input that we then incorporate into the next generation of devices. Our engineers and designers combine your ideas with the latest technology to create unique products that meet your requirements. Here, we place particular importance on functionality, ergonomics and durability. That is why you can count on a reliable welder in all locations and environments.

We maintain a global and close-knit service and distribution network which enables us to serve you quickly and easily. Our expert distributors and own associations ensure that you can access our services across the globe.

In the following pages, see for yourself how our extensive product range will be able to support you in your work. You will also find a great deal of useful information on plastic welding in the brochure. Motivated by our principle, "Leister. We know how," we are eager to share our experience with you in order to make your work easier.

I hope you enjoy reading our brochure!

Reto Britschgi

Product Manager Plastic Fabrication

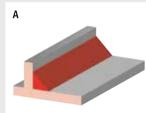


Plastic welding with Leister

With plastic welding, workpieces made of thermoplastic are joined inseparably to one another using a combination of thermal energy and pressure. Central factors are welding speed and the length of the welding process. Plastic welding is used in many areas: For the processing of tarpaulins and plastic sealing sheets, on the roof, in earthworks, hydraulic engineering or tunnel construction, for floor coverings, in vehicle repairs and in equipment construction.

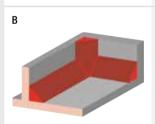
Know-how

Welding seam geometries galvanic tank




Fillet weld

The fillet weld is one of the most frequently-use seam geometries. It is produced by welding two work-pieces that meet in a T-joint.



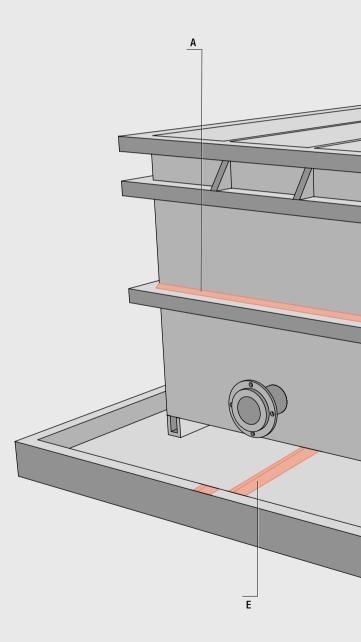
Interior corner seam

Interior corner seams are generally used on difficult-to-reach locations. Free forms and spline-shaped weld seam geometries are welded most efficiently like this.



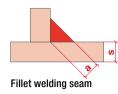
Corner seam appearance

The outer corner seam is a fillet weld in which the weld seam runs along the edge of the workpieces which are standing together. Consequently, the weld is made along the outer longitudinal side (edge).



Possibilities of welding seams

 \mathbf{a} = seam size \mathbf{s} = material thickness \mathbf{a} = milling angle

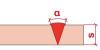




Corner outside seam



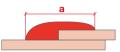
X-seam $s = 10 - 40 \text{ mm} = a 60^{\circ}$ $s = 50 - 60 \text{ mm} = a 50^{\circ}$



 $s = 5 - 20 \text{ mm} = \alpha 60^{\circ}$

 $s = 25 - 30 \text{ mm} = a 50^{\circ}$

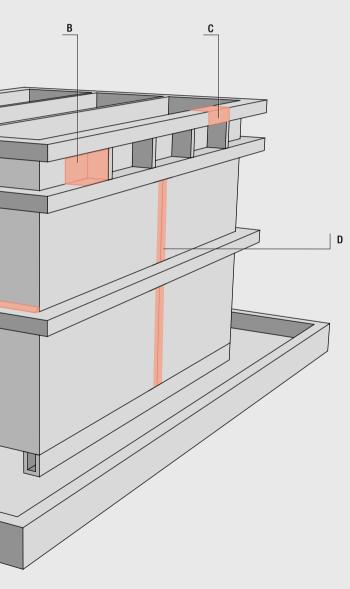
V-seam



D

D

Overlap seam



X-seam

The double-V seam is also known as an X-seam. It is a type of butt weld and consists of a combination of two V-seams on each of the two sides of the components to be joined.

V-seam

In order to achieve the V-shaped angle that is typical for the V-seam, the workpieces are either beveled or positioned at an appropriate angle to each other.

Lap seam

Lap seams are mainly used for plastic sheets. Here, the sheets are arranged on top of each other and the weld seam is laid on the upper exposed material edge.







FUSION 2, compact and powerful

know-how

Thermal joining of plastics

Plastic welding requires a correspondence between the three welding parameters temperature, pressure and speed. In contrast to other joining methods, welding can achieve high resiliency and a strong, homogeneous welding seam. Plastic compounds are extremely robust and perfectly sealed when processed correctly. They can also be repaired without a loss of strength.

Hot gas welding with the torch separate from filler rod (WF)

Hot gas welding with the torch separate from filler rod is used primarily for areas that are difficult to access and for short seams. This welding process is preferred for processing amorphous plastics, in particular PVC. Especially with manual welding, pay special attention to maintaining uniform pressure and constant speed.

During welding, press the wire by hand vertically onto the groove. The force applied depends on the base material chosen and the dimension of the welding wire. Apply the heat flowing out of the tubular nozzle alternately to the welding wire and to the joint in an oscillating motion in the direction of welding until the end of the seam is reached. When realized correctly with the right temperature and appropriate pressure, a welding seam is formed on both sides of the weld bead in the form of a uniform double bead.



High-speed hot gas welding (WZ)

High-speed hot gas welding requires a high-speed welding nozzle that corresponds to the shape of the fill material. The process is faster, more uniform, and consequently more efficient than pendulum welding. Furthermore, larger cross-sectional surfaces of the welding wire can be processed in one pass. This leads to less residual stress and thus to a lower welding effort. Hold the welder with one hand, and with the other hand, press the welding wire into the nozzle. The nozzle design divides the hot gas, which in this way heats both the base material and the fill material. The latter is led through a preheating chamber and plasticized shortly before the two materials meet. The presser flap on the end of the nozzle is responsible for the welding force. You can finish the resulting weld seam using a suitable scraper after the welding process.

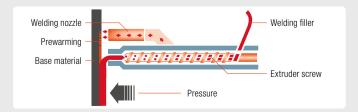


Hot gas extrusion welding (WE)

Hot gas extrusion welding is preferred over high-speed hot gas welding for wall thicknesses from about 6 mm. With extrusion welding, shorter working times, higher strength and lower internal stress is expected compared to manual welding. This leads to higher process reliability and greater efficiency.

For this, you require a welding shoe corresponding to the welding geometry and a welding filler consisting of the same material as the base material, which is plasticized in the extruder.

First, put joining surfaces into the thermoplastic state using hot air. Immediately press the extrudate onto the surfaces or into the joint using the welding shoe. Depending on the working position, you should apply different intensities of pressure. Welding speed is determined by the quantity of extrudate and by the dimensions of the weld seam. In addition, it must correspond to the prewarming of the base material.





Welding parameters for hand welding

Based on DVS 2207-3

Welding Process	Materials	Abbreviations	Hot gas temperature ¹⁾ °C	Hot gas volume flow ²⁾ I/min	Welding speed ³⁾ mm/min	Welding with v 3mm	
	High-density polyethylene	PE-HD ⁴⁾	300 320	40 50	70 90	8 10	20 25
	Polypropylene, Types 1, 2, 3	PP-H; PP-B; PP-R	305 315	40 50	60 85	8 10	20 25
	Unplasticised polyvinyl chloride	PVC-U	330 350	40 50	110 170	8 10	20 25
	Chlorinated polyvinyl chloride	PVC-C	340 360	40 50	55 85	15 20	20 25
	Polyvinylidene fluoride	PVDF	350 370	40 50	45 50	15 20	25 30
ree hand welding	Acrylonitrile butadiene styrene	ABS ⁶⁾	350	N/A	N/A	N/A	N/A
WF)	Polycarbonate	PC ⁶⁾	350	N/A	N/A	N/A	N/A
,	Polyamide	PA 6)	400	N/A	N/A	N/A	N/A
	Polybutylene terepht- halate	PBT ⁶⁾	350	N/A	N/A	N/A	N/A
	Low-density polyethylene	PE-LD ⁶⁾	270	N/A	N/A	N/A	N/A
	Polyurethane	PUR (Thermoplast) 6)	300	N/A	N/A	N/A	N/A
	XENOY	XENOY PC/PBTB 6)	350	N/A	N/A	N/A	N/A
	Plasticised polyvinyl chloride	PVC-P ⁶⁾	350	N/A	N/A	N/A	N/A
	Polyethylene terephthala- te glycol-modified	PETG 6)	200 215	N/A	N/A	N/A	N/A
	Polyvinyl chloride	PE-HD	300 340	45 55	250 350	15 20	25 35
	Polypropylene, Types 1, 2, 3	PP-H; PP-B; PP-R	300 340	45 55	250 350	15 20	25 35
	Unplasticised polyvinyl chloride	PVC-U	350 370	45 55	250 350	15 20	25 35
	Chlorinated polyvinyl chloride	PVC-C	370 390	45 55	180 220	15 25	30 35
)raw welding (WZ)	Polyvinylidene fluoride	PVDF	365 385	45 55	200 250	15 25	30 35
	Ethylene Chloro Tri Fluoro Ethylene	E/CTFE 5)	350 380 ⁵⁾	50 60 ⁵⁾	220 250	10 15	N/A
	Fluorinated ethylene propylene	FEP	380 390	50 60	60 80	10 15	N/A
	Tetrafluorethylen Perfluormethylvinylether	MFA	395 405	50 60	60 80	10 15	N/A
	Perfluoroalkoxy alkanes	PFA	400 410	50 60	70	10 15	N/A

¹⁾ Measured 5mm in the nozzle, in the centre of the nozzle opening.
 ²⁾ Drawn-in cold air volume at the ambient pressure.
 ³⁾ Depending on the welding filler material diameter and the welding groove geometry.
 ⁴⁾ PE 63, PE 80, PE 100
 ⁵⁾ Nitrogene recommended
 ⁶⁾ LEISTER empiric parameters

Please note: The indicated welding parameter may vary depending on the ambient temperature and the material configuration. Test welds need to be done and the parameter aligned accordingly! Leister takes no responsibility for poor quality welding!

Welding parameters for extrusion welding

Based on DVS 2207-4

Welding Process	Materials	Abbreviations	Material temperature ¹⁾ °C	Hot gas temperature ²⁾ °C	Hot gas volume flow ³⁾ I/min	Welding speed ⁵⁾ mm/min
	High-density polyethylene	PE-HD ⁴⁾	210 230	210 300	300	300
	Polypropylene, Types 1, 2, 3	PP-H; PP-B; PP-R	210 240	210 300	300	300
	Unplasticised polyvinyl chloride	PVC-U	190 200	330 360	300	300
Extrusion welding (WE)	Impact resistant polyvinyl chloride	PVC-HI	170 180	280 340	300	300
	Chlorinated polyvinyl chloride	PVC-C	195 205	300 360	300	300
	Polyvinylidene fluoride	PVDF	240 260	280 350	300	300
	Polyamide 6 ⁶⁾	PA 6	280	315	300	300
	Polycarbonate 6)	PC	270	315	270	300
	Acrylonitrile butadiene styrene 6)	ABS	265	300	150	300
	Polystirene 6)	PS	245	280	300	300
	Polypropylen Athylen Propylen Terpolymer ⁶⁾	PP-EPDM	200 230	200 290	300	300
	Polyurethane (Thermoplast) ^{6) 7)}	PUR	180	260 300	300	300

Measured with an insert thermometer at the exrudate outlet of the hand extruder. Measured 5mm in the nozzle, in the centre of the nozzle opening. Drawn-in cold air volume at the ambient pressure. PE 63, PE 80, PE 100 Depending on the preheating LEISTER empiric parameters Welding rod has to be predryed

6)

7)

Please note: The indicated welding parameter may vary depending on the ambient temperature and the material configuration. Test welds need to be done and the parameter aligned accordingly! Leister takes no responsibility for poor quality welding!



Know-how

Welding errors

In addition to a failure to adhere to the welding parameters, the following errors can lead to cavities, vacuoles and poor weld quality:

- Excessively high temperature
- Residual moisture in the welding filler
- Excessively high air humidity
- Wet hands
- Excessively cold welding shoe
- Low-quality plastic

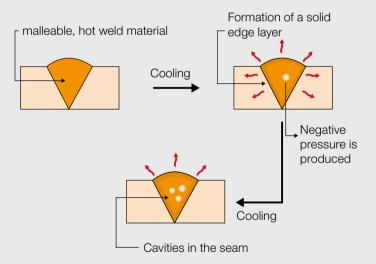
Base material and welding filler made of polyolefins can absorb moisture. The thicker the seam, the more frequently these phenomena occur. For this reason, you should store materials in a dry place and in their original packaging. You should avoid temperature differences between the welding parts to prevent the formation of condensation. Very thick welding seams must be welded in several work steps.



Rough surfaces on the seam can therefore be because...

- ...the welding shoe is too short.
- ...the welding shoe is too cold.
- ...the surface over which the welding shoe glides is too rough.

Vacuoles are caused by the excessively fast cooling of large weld seam cross-sections.





Bad example



Good example

Fields of application

Hot gas welding with the torch separate from filler rod, highspeed hot gas welding and hot gas extrusion welding are used in many areas.

General tank construction

Plastic is preferred for producing receptacles and tanks. Depending on the storage medium, they have significant advantages over metallic materials.

Galvanic

Galvanic processes are usually carried out using chemicals. The baths must also be resistant to thermal and electrical influences.

Water management

Fresh water and service water infrastructures place high demands on hygiene and corrosion. Thermoplastics offer stable behavior in this respect.

Ventilation

Ventilation systems in industrial environments often transport aggressive media. A long-term solution is only possible with the right plastic.

Maritime Industry

Boats, rafts and floating docks made of polyolefins are positively buoyant by nature, extremely robust and resistant to salt water.

Aquaculture, greenhouse beds

Aquaculture and greenhouses are very demanding in terms of microbes, fungi and chemical influences. Containers and pipes must be leaktight and capable of being sterilized.

Pipeline construction

Polyethylene is the preferred material for unpressurized pipelines and for jacket tubes for long-distance pipelines. It is very durable against mechanical stress and can be processed extremely flexibly.

Plastic repair

Expertly performed repairs on thermoplastics restore 100% of the original function.



Storage tanks made of polyethylene



Galvanic bath made of polypropylene © Collini www.collini.eu



Working boats mad of polypropylene



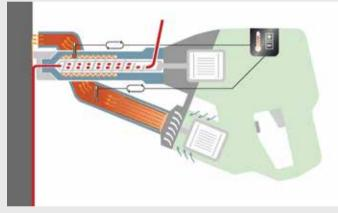


WELDPLAST - Closed loop system

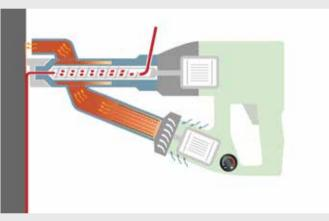
- Closed-loop control
- Little welding experience required
- Integrated display and temperature probe
- Precise temperature independent of environmental factors or quality of voltage source -> process reliability
- DVS-compliant

FUSION - Open loop system

- Open-loop control
- Requires more welding experience
- Neither display nor temperature probe
- source

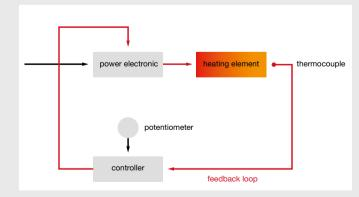


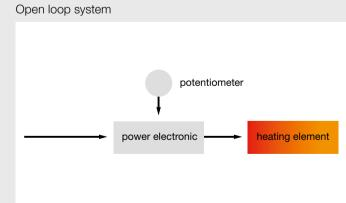




FUSION

Closed loop system





• Temperature depends on environmental factors and voltage





The benefits of Leister at a glance:

Device components

- Robust, corrosion-resistant components
- High welding speeds and top performance
- Ourable heating elements
- Ergonomic design
 - Intuitive to use
 - Made in Switzerland

Service

000 000 000

(2)

7

ŝ

- Everything available from a single source thanks to a wide product range
- Tight distribution network with short delivery times
 - Support and device demonstration by our field service representatives
 - Complete quality check before delivery
 - Quick repair and service
 - Long spare parts guarantee when discontinued after 7 years



Air purification system, Spain. Material: HD-PE



The Wave House, San Diego. Material: PVC



Electroplating tank, Turkey. Material: PP

Plastic Fabrication

Overview of hand extruders	16
FUSION 1	18 / 19
WELDPLAST S6	20
WELDPLAST S4	21
WELDPLAST S2 / S2 PVC	22 / 23
WELDPLAST S1	24
FUSION 3 / 3C	25 / 26
FUSION 2	27
WELDPLAST 200-i / 600-i	28 / 29
General accessories hand extruders	30

Hot-Air Hand Tools

TRIAC ST	32 – 34
TRIAC AT	33 - 34
HOT JET S	35 / 36
WELDING PEN R / WELDING PEN S	37
AIRSTREM ST	38 / 39
ROBUST	40
DIODE PID / DIODE S	41 / 42
MINOR	42
LABOR S	43
General accessories	44
Welding wires	45

The right tool for every application

LEISTER hand extruders differ in their method of process control, output volume and design. To achieve optimal welding results, it is important to chose the right tool. Decisive selection criteria are the plastics to be processed, the thickness of the welding material, the product requirements and the welder's expertise. The following two tables serve as a selection guide. For more detailed information, please contact your LEISTER sales partner.

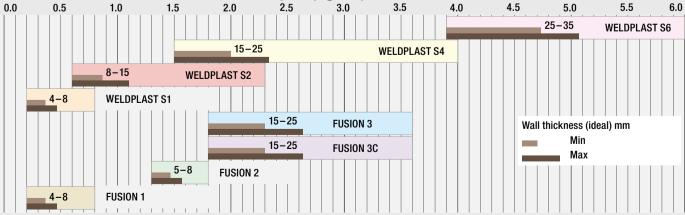
Product comparison

	Digi	Digitally regulated extrusion welders Air heated extrusion			rusion welde	sion welders		
		-	n S			n is	-SET	- A B
Device type	WELDPLAST S6	WELDPLAST S4	WELDPLAST S2	WELDPLAST S1	FUSION 3	FUSION 3C	FUSION 2	FUSION 1
Output (HDPE) kg/hr	3.9 - 6	1.5 – 4	0.6 – 2.3	0.2 - 0.8	1.8 – 3.6	1.8 – 3.6	1.3 – 1.8	0.2-0.8
Material	HD-PE, PP	HD-PE, PP	HD-PE, PP, PVC	PE, PP, PVC, etc.	HD-PE, PP	HD-PE, PP	HD-PE, PP	PE, PP
Wall thickness mm	15 – 40	8 - 35	4 - 20	4 - 10	8 – 25	8 - 25	6 – 15	4 - 10
Welding rod \varnothing mm	4 – 5	3-4/4-5	3 – 4	3-4	3-4/4-5	3-4/4-5	4	3-4
Weight kg	14	8.7	5.8	4.7	7.2	6.9	5.9	3.4
Length mm	821	560	450	435	690	588	450	435
Voltage V~	230	230	230	230 / 120	230	230	230	230
Screw extruder	yes	yes	yes	yes	yes	yes	yes	yes
Container construction	$\checkmark\checkmark$	$\checkmark\checkmark$	$\checkmark\checkmark$	$\checkmark\checkmark$	$\checkmark\checkmark$	$\checkmark\checkmark$	$\checkmark\checkmark$	$\checkmark\checkmark$
Pipeline construction	$\checkmark\checkmark$	$\checkmark\checkmark$	$\checkmark\checkmark$	$\checkmark\checkmark$	$\checkmark\checkmark$	$\checkmark\checkmark$	$\checkmark\checkmark$	$\checkmark\checkmark$
Landfills / civil engineering	$\checkmark\checkmark$	$\checkmark\checkmark$	\checkmark	О	$\checkmark\checkmark$	\checkmark	О	О
Brushless blower	yes	yes	yes	yes	no	no	no	no
Remarks	1	1	1	1	2	2	2	3
Catalog page	20	21	22 / 23	24	25 / 26	25 / 26	27	18 / 19
✓ very suitable ✓ suitable O unsuitable 1: Air and Plast temperatures electronically controlled with integrated display.								

 Air and Plast temperatures electronically controlled with integrated display. 2: Hot air heated extruder temperature controlled manually.

3: Warm air heated extruder, air temperature electronically controlled with integrated display.

Overview of Extrusion Welders Output (kg/hr)





Ingeniously simple - FUSION 1

Your satisfaction is our goal. Which is why we are developing welding devices to meet your requests and requirements. And with the usual LEISTER quality, of course. The reduced design of the FUSION 1 offers increased maneuverability when welding. Flexibility guarantees an optimally mountable handle. Ingeniously simple extrusion welding – FUSION 1.

Digitally regulated extrusion welder **FUSION 1** Rod shape: 1 Reduced design for increased maneuverability in small spaces 1 2 Double-sided wire intake: 2 For more flexibility when welding LED light: 3 To illuminate the welding area Handle: 4 Can be mounted for one-handed welding 3 4



FUSION 1 – More flexibility during welding thanks to its slim design.

Digitally regulated extrusion welder

FUSION 1



Accessories FUSION 1

163.793	Welding shoe CL14 IA
163.778	Welding shoe K5/6 IA
163.780	Welding shoe K8/10 IA
163.779	Welding shoe K12 IA
163.782	Angled welding shoe AK-10 70°
163.784	Angled welding shoe AK-10 30°
163.785	Angled welding shoe AV-10 30°
163.786	Welding shoe Rohling IA
162.665	Insulation sleeve

- Controlled: Automatically controlled air temperature
- Suspension device: Effortlessly weld longer by hanging up the device
- Compact and slimline: Thanks to integrated air guide

Technical data

Voltage	V~	230
Power	W	1200
Materials		PE, PP
Welding rod \varnothing	mm	3 – 4
Output ∅ 3 HD-PE	kg/h	0.2-0.5
Output ∅ 4 HD-PE	kg/h	0.3-0.8
Size (L \times B \times H)	mm	435 × 92 × 133 (236 with handle)
Weight	kg	3.4
Conformity marking		CE
Protection class II		

Article No.:

 162.799
 FUSION 1, 120 V / 1450 W, with US-plug

 162.800
 FUSION 1, 230 V / 1200 W, with EU-plug

 163.165
 FUSION 1, 230 V / 1200 W, with CEE-plug

Included with purchase: FUSION 1, case, welding shoe, Allen key, instruction manual, handle

General accessories

א 30 🛄



WELDPLAST S6: The workhorse.

WELDPLAST S6 is the world's highest rated handheld extrusion welder. With an output of 6 kg/hr, it is surprisingly maneuverable. It features a brushless, preheat motor, multifunction display and comfortable ergo-grip – making the S6 Leister's flagship extrusion welder.



The WELDPLAST S6 is guided easily with the practical control wheel grip.

Digitally regulated extrusion welder WELDPLAST S6



- 6 kg output per hour
- Highest possible preheating capacity
- Adjustable control wheel
- Maintenance-free hot-air blower
- Multifunctional display

Accessories WELDPLAST S6

	0	146.239 146.240	$\begin{array}{l} \mbox{Welding shoe complete} \\ 54 \times 40 \times 52 \mbox{ mm blank welding shoe} \\ 74 \times 50 \times 58 \mbox{ mm blank welding shoe} \end{array}$
		146.241 146.706 146.242 145.899	25 mm overlap 30 mm overlap 35 mm overlap 40 mm overlap
		146.245 146.246 146.247	20 mm V-seam 25 mm V-seam 30 mm V-seam
1	F	146.232 146.233 146.234	$\begin{array}{l} 20 \text{ mm fillet weld seam } (a=14 \text{ mm}^{*}) \\ 25 \text{ mm fillet weld seam } (a=17.5 \text{ mm}^{*}) \\ 30 \text{ mm fillet weld seam } (a=21 \text{ mm}^{*}) \end{array}$
		146.644 146.646 146.652	Corner outside seam 10 mm Corner outside seam 12 mm Corner outside seam 15 mm
		146.230 146.218	Corner seam \emptyset 14 mm Corner seam \emptyset 20 mm *a = Welding seam thickness
		117.055	
V		117.055	35 mm preheating nozzle, large
V	P	136.859	50 mm preheat nozzle, XL Large
•	9	117.790	Side hot-air guide
	Y	149.744	Insulation sleeve WELDPLAST S6

Technical Data		
Voltage	V~	230
Power	W	4600
Material		PE / PP
Welding rod	mm	\varnothing 4 or \varnothing 5
Output	kg/h	3.9 - 6.0
Size (L \times W \times H)	mm	821 × 116 >

•		
Output	kg/h	3.9 - 6.0
Size (L \times W \times H)	mm	821 × 116 × 240
Weight	kg	14
Conformity mark		CE
Protection class I		Ð

Article No.:

134.318 WELDPLAST S6, 230 V / 4600 W, CEE 32A plug

Included with purchase: WELDPLAST S6, overlap welding shoe, storage case

General accessories



WELDPLAST S4: The workmate.

The WELDPLAST S4 is the first extruder of its kind with a brushless, maintenance-free motor for generating preheated air. Output of up to four kilograms per hour is made possible thanks to the S4's powerful drive system.



The powerful WELDPLAST S4 in use.

Digitally regulated extrusion welder

WELDPLAST S4



- Compact housing design reduces noise and guarantees optimal cooling for the electronics and drive.
- Microprocessor regulates the welding process and monitors the tool
- Menu with function programs
- Dual-sided, twist-free wire intake
- Maintenance-free blower

Technical Data

Voltage	V~	230
Power	W	3680
Material		PE / PP
Welding rod	mm	Ø 3 – 4 / Ø 4 – 5 mm
Output	kg/h	1.5 - 4.0
Size (L \times W \times H)	mm	$560 \times 110 \times 300$
Weight	kg	8.7
Conformity mark		CE
Protection class I		

Article No.:

LEISTER

- 116.948 WELDPLAST S4, 230 V / 3680 W, 3 4 mm, Euro plug, blank welding shoe
- 146.813 WELDPLAST S4, 230 V / 3680 W, 4 5 mm, Euro plug, welding shoe K 15

Included with purchase: WELDPLAST S4, preheat nozzle large, medium and small, storage case

Accessories WELDPLAST S4

	146.239 146.240	Welding shoe complete $54 \times 40 \times 52$ mm blank welding shoe $74 \times 50 \times 58$ mm blank welding shoe
	146.241 146.706 146.242 145.899	25 mm overlap 35 mm overlap 35 mm overlap 40 mm overlap
	146.243 146.244 146.245 146.246 146.247	12 mm V-seam 15 mm V-seam 20 mm V-seam 25 mm V-seam 30 mm V-seam
	146.525 146.231 146.232 146.233 146.234	12 mm fillet weld seam (a = 8.5 mm*) 15 mm fillet weld seam (a = 10 mm*) 20 mm fillet weld seam (a = 14 mm*) 25 mm fillet weld seam (a = 17.5 mm*) 30 mm fillet weld seam (a = 21 mm*)
	146.642 146.644 146.646 146.652	Corner outside seam 8 mm Corner outside seam 10 mm Corner outside seam 12 mm Corner outside seam 15 mm
	146.230 146.218	Corner seam \varnothing 14 mm Corner seam \varnothing 20 mm * a = Welding seam thickness
36 -	144.904	Angled adapter 45°
	145.704	Angled adapter 90°
<i>6</i> 8		Caution: You must use welding shoes with an integrated air guide for this.
	117.064	Side hot-air guide
5	117.065	Top hot-air guide
J.	117.053 117.518 141.177	Preheat nozzle 20 mm, small 25 mm, medium 35 mm, large
	149.723	Insulation sleeve WELDPLAST S4

100

General accessories 🛛 🛛 💭

21

WELDPLAST S2 / S2 PVC: The masterpieces.

WELDPLAST S2 and S2 PVC are masterpieces of modern technology. While externally they fulfill the highest requirements of functionality and design, their interior satisfies the highest expectations concerning the material to be processed. The WELSDPLAST S2 PVC has integrated corrosion protection and has been especially designed to satisfy the high requirements of PVC extrusion welding. Their perfect seam quality makes both – WELDPLAST S2 and S2 PVC – reliable partners for today and tomorrow.

Digitally regulated extrusion welder





- Maintenance-free blower
- Perfect weld seam quality
- Multifunctional display
- Ergonomic and handy
- Successfully operated worldwide

Technical Data

Voltage	V~	230
Power	W	3000
Material		PE / PP
Wateria		Other materials on request
Welding rod	mm	\varnothing 3 oder \varnothing 4
Output \varnothing 3 mm	kg/h	PE: 0.6 - 1.3 PP: 0.5 - 1.2
Output \varnothing 4 mm	kg/h	PE: 1.0 – 2.0 PP: 0.9 – 2.0
Size (L \times W \times H)	mm	$450 \times 98 \times 260$
Weight	kg	5.8
Conformity mark		CE
Protection class I		

Article No.:

127.215 WELDPLAST S2, 230 V / 3000 W, Euro plug

Included with purchase: WELDPLAST S2, welding shoe raw part, storage caseIncluded with purchase: WELDPLAST S4, preheat nozzle large, medium and small, storage case

Digitally regulated extrusion welder WELDPLAST S2 PVC



- Optimized for PVC-U
- Perfect weld seam quality
- PVC specific extrusion menu
- Corrosion protection
- Standby mode

Technical Data		
Voltage	V~	230
Power	W	3000
Material		PVC-U, PE, PP Other materials on request
Welding rod	mm	Ø 3 oder Ø 4
Output Ø 3 mm	kg/h	PVC-U: 0.9 - 1.7 PE: 0.6 - 1.3
Output Ø 4 mm	kg/h	PVC-U: 1.5 – 2.7 PE: 1.0 – 2.3
Size (L \times W \times H)	mm	$450 \times 98 \times 260$
Weight	kg	5.8
Conformity mark		CE
Protection class I		

Article No.:

135.724 WELDPLAST S2 PVC, 230 V / 3000 W, Euro plug

Included with purchase: WELDPLAST S2 PVC, 3 preheati nozzles, welding shoe K 8 / 10 mm (Art. no. 146.236), storage case



The handy WELDPLAST S2 in action.



Even inside radiuses are easy to weld.

Accessories WELDPLAST S2

-	0	145.945 145.946	$\begin{array}{l} \mbox{Welding shoe complete} \\ 45 \times 30 \times 54 \mbox{ mm blank welding shoe} \\ 74 \times 50 \times 58 \mbox{ mm blank welding shoe} \end{array}$
-		145.896 145.947 145.897	25 mm overlap 30 mm overlap 35 mm overlap
8		145.912 145.915 145.907 145.903 145.909 145.916	5 / 6 mm V-seam 8 /10 mm V-seam 12 mm V-seam 15 mm V-seam 20 mm V-seam 25 mm V-seam
8		145.943 145.944 145.815 145.812 145.940 145.816	5 / 6 mm fillet weld (a = 4.2 mm*) 8 / 10 mm fillet weld (a = 7 mm*) 12 mm fillet weld (a = 8.5 mm*) 15 mm fillet weld (a = 10 mm*) 20 mm fillet weld (a = 14 mm*) 25 mm fillet weld (a = 17.5 mm*)
7		146.643 146.645 146.649 146.651	Corner outside seam 8 mm Corner outside seam 10 mm Corner outside seam 12 mm Corner outside seam 15 mm
1		145.811 145.488	Corner seam \emptyset 14 mm Corner seam \emptyset 20 mm * a = Welding seam thickness
	e	139.460	45° angled adapter
٢	1. Star	139.461	90° angled adapter
		154.002	Insulation sleeve WELDPLAST S2
1	3	161.119	Support clamp WELDPLAST S2
		K	

Accessories WELDPLAST S2 PVC

0	146.239 146.240	Welding shoe complete $54 \times 40 \times 52$ mm blank welding shoe $74 \times 50 \times 58$ mm blank welding shoe
	146.241 146.706 146.242	25 mm overlap 30mm overlap 35 mm overlap
	146.248 146.249 146.243 146.244	5 / 6 mm V-seam 8 / 10 mm V-seam 12 mm V-seam 15 mm V-seam
	146.235 146.236 146.525 146.231	5/6 mm fillet weld seam (a = 4.2 mm*) 8/10 mm fillet weld seam (a = 7 mm*) 12 mm fillet weld seam (a = 8.5 mm*) 15 mm fillet weld seam (a = 10 mm*)
	146.642 146.644 146.646 146.652	Corner outside seam 8 mm Corner outside seam 10 mm Corner outside seam 12 mm Corner outside seam 15 mm
	146.230 146.218	Corner seam \emptyset 14 mm Corner seam \emptyset 20 mm * a = Welding seam thickness
-	133.850	Top hot-air guide



With the WELDPLAST S2 perfect welds are possible



The 45° angled adapter for the WELDPLAST S2 facilitates welding in difficult positions. (accessory)

General accessories

א 30 🛄



WELDPLAST S1: Outstandingly compact.

With the new WELDPLAST S1 compact extruder, you can achieve perfect seam quality



Nozzle welding made easy with the WELDPLAST S1.

Digitally regulated extrusion welder

WELDPLAST S1



- Functional, ergonomic design with comfort grip areas
- Extremely high output power of 0.8 kg/h (HD-PE)
- Integrated LED lighting and hanging point
- Can work with all typical kinds of plastic
- Multifunction panel with predefined welding parameters
- BL blower, adjustable air volume

Technical Data

Voltage	V~	230 / 120 / 100
Power	W	1600 / 1800 / 1500
Material		HD-PE, LD-PE, PP, PVC-U PVC-C, PVDF, ECTFE, PA
Welding rod	mm	Ø 3 – 4
Output	kg/h	0.2 – 0.8 (PVC up to 1.15 kg/h)
Size (L \times W \times H)	mm	435 × 91 × 264
Integrated welding profiles		HD-PE, PP, PVC-U, PVC-C, PVDF 10 free profile storage spaces
Weight	kg	4.7
Conformity mark		CE
Protection class I		

Article No.:

 148.396
 WELDPLAST S1, 230 V / 1600 W, Ø 3 - 4 mm, Euro plug

 148.395
 WELDPLAST S1, 120 V / 1800 W, Ø 3 - 4 mm, without plug

 148.394
 WELDPLAST S1, 100 V / 1500 W, Ø 3 - 4 mm, Euro plug

Included with purchase: WELDPLAST S1, user manual, 4 pre-heating nozzles \varnothing 14 mm, welding shoe K10, storage case

Accessories WELDPLAST S1

	149.430 149.402 148.627 149.401 149.388 149.383 149.385 149.364	Welding shoe complete Blank Fillet weld 5/6 Fillet weld 8/10 Fillet weld 12 V-seam 3/4 V-seam 5/6 V-seam 8/10 Corner For additional welding shoes, see
E C	152.720	Weldplast S2 PVC Nozzle extension
99 1 1 79 1 1	153.143 153.236	Angled adapter 45° Angled adapter 90°
~	149.600	Top hot-air guide
1	149.456 149.461	Hot-air tube, position $6h \oslash 14 \text{ mm}$ Hot-air tube, position $6h \oslash 16 \text{ mm}$
-	149.467 149.469	Hot-air tube, position 9h/3h ∅ 14 mm (standard) Hot-air tube, position 9h/3h ∅ 16 mm
ach.	154.107 154.106	Air nozzle set \varnothing 14 mm (standard) Air nozzle set \varnothing 16 mm
	154.002	Insulation sleeve WELDPLAST S1/S2

General accessories



FUSION 3: Long and slim.

With its long and narrow shape, the FUSION 3 enables comfortable work, even on the floor.

FUSION 3C: Short and handy.

The somewhat shorter FUSION 3C provides an astounding output volume of up to 3.6 kilograms per hour.

Air heated extrusion welder

FUSION 3



- High-quality welding performance
- Compact and handy
- Motor start-up protection prevents cold start
- Simple operation
- Dual-sided twist-free wire intake
- 360° rotating welding shoe

Technical Data

		Version \varnothing 3 – 4		Version \varnothing 4 – 5	
Welding rod \varnothing	mm	3	4	4	5
Output PE	kg/h	2.0 - 2.5	2.7 - 3.6	2.1 – 2.6	2.7 – 3.6
Output PP	kg/h	1.8 – 2.3	2.5 - 3.4	1.8 – 2.4	2.5 - 3.4
Voltage	V~	230			
Power	W	3500			
Material		PE / PP			
Size (L \times W \times H)	mm	670×90	× 180		
Weight	kg	7.2			
Conformity mark		CE			
Protection class II					

Article No.:

Included with purchase: FUSION 3, welding shoe overlap 30 mm, storage case

Air heated extrusion welder

FUSION 3C



- High-quality welding performance
- Compact and handy
- · Motor start-up protection prevents cold start
- Simple operation
- Dual-sided, twist-free wire intake
- 360° rotating welding shoe

Technical Data

		Version \varnothing 3 – 4		Version \varnothing 4 – 5	
Welding rod \varnothing	mm	3 4 4 5			5
Output PE	kg/h	2.0 - 2.5	2.7 – 3.6	2.1 – 2.6	2.7 – 3.6
Output PP	kg/h	1.8 – 2.3	2.5 - 3.4	1.8 – 2.4	2.5 - 3.4
Voltage	V~	230			
Power	W	3200			
Material		PE / PP			
Size (L \times W \times H)	mm	588 x 98 x	x 225		
Weight	kg	6.9			
Conformity mark		CE			
Protection class II					

Article No.:

Included with purchase: FUSION 3C, blank welding shoe, storage case





Perfectly stored in the case.



FUSION 3C during the welding of a fillet weld.

Accessories FUSION 3 / 3C

		145.945 145.946	Welding shoe complete $45 \times 30 \times 54$ mm blank welding shoe $74 \times 50 \times 58$ mm blank welding shoe
1		145.896 145.947 145.897	25 mm overlap 30 mm overlap 35 mm overlap
8		145.912 145.915 145.907 145.903 145.909 145.916	5 / 6 V-seam 8 / 10 mm V-seam 12 mm V-seam 15 mm V-seam 20 mm V-seam 25 mm V-seam
1		145.943 145.944 145.815 145.812 145.940 145.816	5 / 6 mm fillet weld (a = 4.2 mm*) 8 /10 mm fillet weld (a = 7 mm*) 12 mm fillet weld (a = 8.5 mm*) 15 mm fillet weld (a = 10 mm*) 20 mm fillet weld (a = 14 mm*) 25 mm fillet weld (a = 17.5 mm*)
7		146.643 146.645 146.649 146.651	Corner outside seam 8 mm Corner outside seam 10 mm Corner outside seam 12 mm Corner outside seam 15 mm
1		145.811 145.488	Corner seam Ø 14 mm Corner seam Ø 20 mm
			* a = Welding seam thickness
-	-	148.817	45° angled adapter
đ		148.816	90° angled adapter
		149.421	Insulation sleeve FUSION 3
	5	149.420	Insulation sleeve FUSION 3C

* a = Welding seam thickness

The insulation sleeve protects the machine from heat loss, as well as protects the operator from direct contact with the extruder.





FUSION 2: The small powerhouse.

The FUSION 2 convinces with its ergonomic design. The simple operation and first-class welding quality have helped it to become the breakthrough product.



In operation during container construction in China.

Air heated extrusion welder

FUSION 2



- At 450 mm, it is the shortest in its performance class!
- Motor start-up protection prevents cold start
- Simple operation
- Dual-sided, twist-free wire intake
- 360° rotating welding shoe
- Integrated electronics for stepless adjustment of the preheating temperature and output quantity

Technical Data

Voltage	V~	230 / 120
Power	W	2800
Material		PE / PP
Air temperature	°C	up to 340
Plastification temperature	°C	up to 300
Welding rod	mm	Ø 4
Output PE	kg/h	1.3 – 1.8
Size (L \times W \times H)	mm	450 × 98 × 225
Weight	kg	5.9
Conformity mark		CE
Protection class II		

Artikel-Nr.

 119.200
 FUSION 2, 230 V / 2800 W, Euro plug

 150.102
 FUSION 2, 120 V / 2800 W, CEE plug

Included with purchase: FUSION 2, blank welding shoe, storage case

Accessories FUSION 2

-	
B	
8	
8	
7	
7	

145.896 145.947 145.897	30 mm overlap 35 mm overlap
145.912	5 / 6 V-seam
145.915	8 / 10 mm V-seam
145.907	12 mm V-seam
145.903	15 mm V-seam
145.943	5 / 6 mm fillet weld (a = 4.2 mm*)
145.944	8 / 10 mm fillet weld (a = 7 mm*)
145.815	12 mm fillet weld (a = 8.5 mm*)
145.812	15 mm fillet weld (a = 10 mm*)
146.643	Corner outside seam 8 mm
146.645	Corner outside seam 10 mm
146.649	Corner outside seam 12 mm
146.651	Corner outside seam 15 mm
145.811 145.488	Corner seam \varnothing 14 mm Corner seam \varnothing 20 mm * a = Welding seam thickness
147.602	45° angled adapter

1/E 006 05 mm overlan



166.524 Insulation sleeve FUSION 2

147.601 90° angled adapter

א 30 🖳



Automated, modular, customized – WELDPLAST 200-i / 600-i

LEISTER offers you two modules for automated extrusion welding and 3D printing. WELDPLAST 200-i and 600-i are set up to allow both simple and fully automated expansion and can be mounted on robots or integrated into machines. This modular design allows you to bring your projects to fruition without making any compromises.

Built-in extruder module

WELDPLAST 200-i / 600-i



Customized

Depending on requirements - choose between extruder modules which can be extended to meet specific needs

Select an extruder module and simply add the relevant hot air and communi-

Monitor and control all parameters such as temperatures and emissions

The drive and communication components of both extruder modules, which can be freely chosen by the user, can be tailored fully to meet individual needs. By incorporating additional sensors, the process can be controlled and monitored as required.

Electrical and mechanical adaptation points are already set up so that the modules for various processes such as those requiring preheated air can be integrated.

State-of-the-art industrial interfaces or similar interfaces can be installed to aid communication.





WELDPLAST 200-i / 600-i - robotic extrusion welding and 3D printing designed for automated continuous operation

Built-in extruder module

WELDPLAST 200-i / 600-i





Automated: Designed for automated continuous operation	
--	--

• Up to date: All components are compliant with current industry standards

	163.322	Extruder module 200-i
	163.575	Connection kit 200-i / 600-i
	164.414	Preheated air kit 200-i
A CONTRACTOR		LHS 21S Classic LHS 21S Premium LHS 21S System

Technical data		WELDPLAST 200-i	WELDPLAST 600-i
Heating voltage	V~	230	230
Heating power	W	600	800
Welding rods / filament \varnothing	mm	3 – 4	4 – 5
$Output \varnothing 4 HD\text{-}PE$	kg/h	2	6
Plastic		HD-PE, LD-PE, PP, PVC-U, PVC-C, PVDF, ECTFE, ABS, PC, PA, PS, PUR	HD-PE, LD-PE, PP
Weight full disassembly	kg	15	22
Dimensions full disassembly $(L \times W \times H)$	mm	660 × 191 × 220	876 × 191 × 210
Protection class I			

Included with purchase: Extrusion module, CAD data, parts list, operating manual, suggested electrical diagram

WELDPLAST 600-i

THE REAL	163.326	Extruder module 600-i
A 1111	163.575	Connection kit 200-i / 600-i
	164.415	Preheated air kit 600-i
	140.457	LHS 21L Classic LHS 21L Premium LHS 21L System





Check the weld seam dimension easily.

General accessories hand extruder

	131.451	Tool rest WELDPLAST S2 / S2 PVC / FUSION 2 FUSION 3C
	148.923	WELDPLAST S1
	160.454	WELDPLAST S4 / WELDPLAST S6 / FUSION 3
-	136.231	Pre-heat reflector WELDPLAST S1/S2 / S2 PVC / S4 / S6 FUSION 2 / 3 / 3C
	134.361	Air filter WELDPLAST S1 / S2 / S2 PVC (included with purchase)
~~~	143.776	Textile dust filter WELDPLAST S1 / S2 PVC (in combination with Air filter) (not included with purchase)
4	135.082	Air filter FUSION 2 / 3C
*	155.829	Air filter WELDPLAST S2
1	153.009	Corner Press Tool
HURLE	152.676	Welding Gauge
	154.259	Scraper blade
**	154.026	Contour scraper
e e	134.020	

	134.567 109.984 113.268 123.561 149.265 149.529 149.530 151.026	Heating element 230 V / 2600 W, WELDPLAST S6 230 V / 2200 W, WELDPLAST S4 / S2 / S2 PVC 230 V / 1100 + 1100 W, FUSION 3 230 V / 1750 W, FUSION 2 / 3C 230 V / 1000 W, WELDPLAST S1 120 V / 1100 W, WELDPLAST S1 100 V / 1050 W, WELDPLAST S1 120 V / 1750 W, FUSION 2		
	144.095	Welding rod de-reeler		
KARTAR	116.367 123.173 119.540			
PLASTFIX lends the weld seam the necessary holding pressure.				





# **TRIAC ST: Design meets experience**

The new TRIAC ST from Leister is primarily used for welding and plastic fabrication. During its development, a deliberate choice was made to do without extra technical features. Instead it is distinguished by comfort, being reliable versatile, robust and user friendly, like its predecessor the TRIAC S. A prominent feature here is the two-component handle, which is not only attractive, but also gives the user perfect grip. The low weight of less than 1 kg/2.18 lbs ensures a perfect weight balance.

# Product advantage



2

3



#### Ergonomic handling:

The 2-component handle and perfect tool balance ensure ideal grip and optimum working even under the toughest conditions.

Perfect weight: Weighing less than 1 kg, the TRIAC ST is even lighter than its predecessor.

#### Always keeps a cool head: There is an actively cooled protective tube for greater work safety.

Welding power: Thanks to the optimized, highly robust motor, TRIAC ST guarantees high welding power.



4

5

1



#### Reliability:

A new temperature manager and a high dust resistance provide the heating elements with a long service life.

3

4

5

#### Swiss thoroughness:

The air filters, located on either side, can easily be removed and cleaned. This ensures optimum air flow and maximum power output.

#### Optimum protection:

The filters offer active protection against moisture and dust.



2

# TRIAC AT: Robust and intelligent.

The TRIAC AT is an intelligent hot-air hand tool for welding and shrinking plastics that is suitable for on-site use. It is designed for the needs of even the most demanding professional. Every tool undergoes stringent quality checks prior to leaving the factory in Switzerland. This high-quality hot-air hand tool is equipped for all situations. Its universal areas of application are virtually unlimited. The TRIAC AT will continue to prove its merit in any weather condition and is just as effective outside as it is indoors – all during continuous operation.

# Hot-air hand tool



- Suitable for the work site
- Functional design: two-component handle grip and optimum center of gravity ensure good ergonomics
- Quick clean air filters
- Automatic carbon stop and heating element protection provide automatic protective measures

#### Technical data

Voltage	V~	120 / 230		
Frequency	Hz	50 / 60		
Power	W	1600 / 1600		
Temperature	°C	40 - 700		
Air volume (20°C)	I/min	240 (500 at max. temp)		
Dynamic pressure	Ра	3000		
$\varnothing$ Nozzle holder	mm	31.5		
Emission	dB(A)	67		
Size (L $\times \emptyset$ )	mm	$338 \times 90$ , handle Ø 56		
Weight	kg	<1 (without power cord)		
Conformity mark		CE		
Approval mark		33		
Protection class II				
Article No.: 141.308 TRIAC ST, 120 V / 1600 W for push-fit nozzles with UK-plug				

141.308 TRIAC S1, 120 V / 1600 W for push-fit nozzles with UK-plug
141.309 TRIAC ST, 230 V / 1600 W for push-fit nozzles with UK-plug
141.311 TRIAC ST, 230 V / 1600 W for push-fit nozzles with CH plug
141.227 TRIAC ST, 230 V / 1600 W for push-fit nozzles with Euro plug
144.013 TRIAC ST, 230 V / 1600 W for screw-on nozzles with Euro plug
153.891 TRIAC ST, 220 V / 1600 W for push-fit nozzles with KR-plug

Hot-air hand tool





- Suitable for the work site
- Closed loop controlled temperature
- Open loop controlled air volume
- Intelligent «e-Drive» operating unit
- Ergonomic handling
- Modern design

#### Technical data

roomiou	uutu			
Voltage		V~	120 / 230	
Frequency	1	Hz	50 / 60	
Power		W	1600 / 1600	
Temperatu	ıre	°C	40 - 620	
Air volume	e (20°C)	l/min	160 – 240 (500 at max. temp)	
Dynamic p	oressure	Ра	1600 - 3000	
Ø Nozzle	holder	mm	31.5	
Emission		dB(A)	67	
Size (L × 9	<i>Z</i> )	mm	338 $\times$ 90, handle Ø 56	
Weight		kg	1 (without power cord)	
Conformity	y mark		CE	
Approval r	nark		36	
Protection	class II			
Article No.:				
141.319	TRIAC AT, 120 V / 1	600 W, with	UK-plug	
141.320 TRIAC AT, 230 V / 1600 W, with			UK-plug	
141.314 TRIAC AT, 230 V / 1600 W, with E			Euro-plug	
141.322	141.322 TRIAC AT, 230 V / 1600 W, with CH-plug			
142.737 TRIAC AT, 230 V / 1600 W for screw-on nozzles with Euro plug				
148.005	TRIAC AT, 220 V / 1	600 W, for p	ush-fit nozzles with KR-plug	







Quick welding.

Draw welding with combination nozzle.

# Accessories TRIAC ST / TRIAC AT

		$\varnothing$ 5 mm, tubular nozzle, push-fit $\varnothing$ 5 × 100 mm, tubular nozzle, push-fit	-	105.622	arnothing 5 mm, tubular nozzle, screw-on
10	106.982	$\emptyset$ 5 × 150 mm, extension nozzle, push-fit		106.988	Tacking nozzle, screw-on
<u>_</u>	105.576	tubular nozzle $\varnothing$ 5 mm, 90° curved	4	126.552	$\varnothing$ 4 mm drawing nozzle, screw-on for fluor plastics
	106.996	Tacking nozzle, push-fit on Ø 5 mm tubular nozzle 3 mm speed weld nozzle,	D	113.666 113.399 113.876 113.874	with tacking tip, screw-on Ø 4 mm drawing nozzle with tacking tip, screw-on Ø 3 mm drawing nozzle without tacking tip, screw-on
. /		with small air-slide, push-fit on $\varnothing$ 5 mm tubular nozzle 4 mm speed weld nozzle,		113.670	without tacking tip, screw-on Drawing nozzle triangular-shaped With tacking tip, screw-on 5.7 mm,
D	105.433	with small air-slide, push-fit on Ø 5 mm tubular nozzle 5 mm speed weld nozzle, with small air-slide,	A B W	113.877 106.986 106.987	profile A Without tacking tip, screw-on 5.7 mm, profile A Without tacking tip, screw-on 7 mm, profile B Without tacking tip 7 × 5.5 mm
	107.139	push-fit on $\varnothing$ 5 mm tubular nozzle 4.5 × 12 mm speed weld nozzle for fillet weld, push-fit on $\varnothing$ 5 mm tubular nozzle	0	107.344	135 mm welding mirror, push-fit
C	107.137	8 mm speed weld nozzle for tape welding, push-fit on Ø 5 mm tubular nozzle	2	143.833	Nozzle adapter for screw-on nozzles
	106.992 106.993	Speed weld nozzle, push-fit on Ø 5 mm tubular nozzle 5.7 mm, profie A 7 mm, profile B	6		Protection tube for screw-on nozzles (for TRIAC ST until april 2017) Protection tube for screw-on nozzles (for TRIAC ST from mai 2017) Protection tube for screw-on nozzles
	106.989 106.990 106.991		<u>.</u>	141.375	(for TRIAC AT) Connection adapter M14 for $\varnothing$ 21 mm nozzle with plug
2	156.470	Speed weld nozzle bend $\varnothing$ 5 mm, push-fit on $\varnothing$ 5 mm tubular nozzle		142.717 142.718	Heating element for TRIAC ST / TRIAC AT, 230 V / 1550 W TRIAC ST / TRIAC AT, 120 V / 1550 W

# HOT JET S: Small and powerful.

As the most compact hot-air hand tool from Leister, the HOT JET S' low weight of 600 grams (including cord and slim handle) ensures high-powered, fatigue-free welding.



Popular for repair work: HOT JET S

# Hot-air hand tool

## HOT JET S



- The smallest Leister hot-air hand tool
- Stepless, electronically controlled temperature
- Stepless, electronically controlled air flow
- Low noise
- Flexible, integrated tool stand

Technical data		
Voltage	V~	120 / 230
Frequency	Hz	50/60
Power	W	460 / 460
Temperature	°C	40-600
Air volume (20°C)	l/min	40 – 110 (200 at max. temp)
Pressure static	Pa	230 - 1600
$\varnothing$ Nozzle holder	mm	21.3
Emission	dB(A)	59
Size (L $\times \emptyset$ )	mm	235 $\times$ 70, handle $\varnothing$ 40
Weight	kg	0.4 (without power cord)
Conformity mark		CE
Approval mark		33
Protection class II		

#### Article No.:

 100.648
 HOT JET S, 230 V / 460 W, with Euro plug

 100.862
 HOT JET S, 120 V / 460 W, without plug

 100.854
 HOT JET S, 230 V / 460 W, with AUS plug

 140.030
 HOT JET S, 220V / 460W for push-fit nozzles with KR-plug

# Accessories HOT JET S

		-
1	107.144	arnothing 5 mm tubular nozzle, push-fit
	105.567	$\varnothing$ 5 × 150 mm extension nozzle, straight
	105.566	$\varnothing$ 8 mm tubular nozzle, straight
-	106.996	Tacking nozzle, push-fit on $\varnothing$ 5 mm tubular nozzle
. /	106.989	3 mm speed welding nozzle, push-fit on $\varnothing$ 5 mm tubular nozzle
	106.990	4 mm speed welding nozzle, push-fit on $\varnothing$ 5 mm tubular nozzle
D	106.991	5 mm speed welding nozzle, push-fit on $\varnothing$ 5 mm tubular nozzle
2	156.470	Speed weld nozzle bend $\varnothing$ 5 mm, push-fit on $\varnothing$ 5 mm tubular nozzle
10/10	106.992	5.7 mm, A profilee speed welding nozzle, push-fit
A B	106.993	7 mm, B profilee speed welding nozzle, push-fit
	105.431	3 mm speed welding nozzle, with small air-slide, push-fit on $\varnothing$ 5 mm tubular nozzle
1	105.432	4 mm speed welding nozzle, with small air-slide, push-fit on $\varnothing$ 5 mm tubular nozzle
D	105.433	5 mm speed welding nozzle, with small air-slide, push-fit on $\varnothing$ 5 mm tubular nozzle
c	107.137	8 mm speed welding nozzle for tape welding, push-fit on $\varnothing$ 5 mm tubular nozzle





HOT JET S the small companion for filigree work.

	107.139	$4.5 \times 12$ mm speed welding nozzle for fillet weld, push-fit on $\varnothing$ 5 mm tabular nozzle
	107.305	$15 \times 25$ mm ironing nozzle
Service .	143.831	Nozzle adapter for screw-on nozzles
4	114.734	Ski repair nozzle with base plate
	100.818	230 V / 435 W heating element
Real I	103.607	120 V / 435 W heating element
Ĩ	131.867	Ø 5 mm, tubular nozzle, 90° angled, push-fit

Small and handy: The HOT JET S is perfect when welding complicated details.



### WELDING PEN: Slim and flexible.

The WELDING PEN is a hot-air hand tool optimized for draw welding. Due to its slim design and swivelling external air supply it makes hard work easy.



WELDING PEN R combined with angle adapters make welding possible even in very tight spaces.

# External air hand tool WELDING PEN R / WELDING PEN S



#### • Digital temperature display (WELDING PEN R)

- Connection makes working easier.
- Cooled heating element tube
- Used in combination with ROBUST blower or compressed air

### Accessories WELDING PEN R / S

<b>S</b>	-	105.622	$\varnothing$ 5 mm tubular nozzle, 15° screw-on
	-	106.988	Tacking nozzle, screw-on
PEN S	And the second s	113.666 113.399	Ø 3 mm round drawing nozzle with tacking tip, screw-on Ø 4 mm round drawing nozzle, with tacking tip, screw-on
	D	113.876 113.874	Ø 3 mm round drawing nozzle without tacking tip, screw-on Ø 4 mm round drawing nozzle, without tacking tip, screw-on
ssed air	A B	113.670 113.877 106.986 106.987	Triangular drawing nozzle with tacking tip, screw-on, 5.7 mm, profile A without tacking tip, screw-on 5.7 mm, profile A without tacking tip, screw-on 7 mm, profile B without tacking tip, screw-on $7 \times 5.5$ mm
	10	126.552	$\varnothing$ 4 mm drawing nozzle, screw-on for fluor plastics
	Ser.	127.726 127.727	Angular adapter for screw-on nozzles, screw-on 30° 45°
	-	141.375	Connection adapter M14 for $\varnothing$ 21.3 mm nozzle with plug
e and		113.412	230 V / 1000 W heating element for WELDING PEN R and WELDING PEN S

#### Protection class II Article No.:

Conformity mark

**Technical data** 

Voltage

Power

Weight

Temperature Size (L  $\times \emptyset$ )

 114.275
 WELDING PEN S, 120 V / 600 W, with UK-plug, 2.5 m hose

 114.380
 WELDING PEN R, 230 V / 1000 W, with Euro plug, 2.5 m hose

 113.081
 WELDING PEN S, 230 V / 1000 W, with Euro plug, 2.5 m hose

 114.926
 WELDING PEN R, 230 V / 1000 W, with Euro plug, 2.5 m hose

 114.274
 WELDING PEN S, 230 V / 1000 W, with Euro plug, 6 m hose

 114.927
 WELDING PEN R, 230 V / 1000 W, with Euro plug, 9 m hose

 114.273
 WELDING PEN S, 230 V / 1000 W, with Euro plug, 9 m hose

V~

W

°C

mm

kg

230

1000

20 - 600

Y-connection)

 $270 \times 43$ , handle  $\emptyset$  32 1.0 (with 3 m cord / air hose



Swiveling air hose for easy working.

### AIRSTREAM ST: The quiet and efficient air supply unit.

With its plug & play functionality, all you need to do is plug in the AIRSTREAM ST for a constant supply of clean, dry air – for welding constructions with the highest cleanliness requirements. Also ideal for use in quiet environments. Need to work with two hand tools in parallel? No problem thanks to the simultaneous power and air supply. The unit includes a hand tool stand, fits into every work bench, and is fitted with castors for easy mobility. A highly practical solution!

2



1

2

3





#### **Dual operation:**

The two tool connections enable parallel operation of two tools or offer the added flexibility of having a second hand tool ready for a subsequent work step.

#### The quick-change artist:

It is easy to integrate into the existing environment thanks to its cubic design, and can also be fitted with additional castors for easy mobility. The practical cover can be used as a tool stand. The AIRSTREAM ST can be turned around to fit perfectly into any work bench.

#### Quality is measurable:

If you know what you want, you need to be able to set the air volume using the air volume measuring device. The volume flow is crucial for the input of energy and has a direct influence on the quality of the weld.

Logic for a longer service life: When the unit is switched on, the hand tools are always supplied with air and power at the same time. In case of reaching the daily target or a significant pause in production, the AIRSTREAM ST prevents the connected tools from overheating by employing its integrated cool-down mode.

1

4

LEISTER KONTO IRSTREAM ST 3



AIRSTREAM ST, the quiet air supply unit.

#### Blower

### **AIRSTREAM ST**



### Accessories AIRSTREAM ST

159.535 Roller set





159.481 Air hose connection set

- Quiet operating mode
- Cool-Down-Mode
- Low energy consumption
- Two hand tools can be connected
- Compatible mit WELDING PEN, DIODE and LABOR
- Flow meter
- Brushless technology

#### Technical Data

Voltage	V~	230
Power	W	215
Frequency	Hz	50
Air volume	L/min	200 (Total)
Emission	L _{pA} (dB)	< 48 (with 3 m hose)
Size (L $\times$ B $\times$ H)	mm	$600 \times 250 \times 362$ (with handle)
Weight	kg	24
Conformity mark		CE
Protection class I		$\bigcirc$

#### Scope of delivery:

Air supply unit, hose transition pieces, clips, quick guide

#### Article-No.:

158.822 AIRSTREAM ST, 230 V/215 W, EU-plug



Easy parallel operation.



### **ROBUST:** The powerhouse.

Versatile and operable at high ambient temperatures of up to 60 °C. Despite its small size, the ROBUST is a real powerhouse. This blower can simultaneously supply air for up to three hot-air hand tools.



ROBUST blower, serving as the external air supply for the WELDING PEN.

### Blower ROBUST



### Accessories ROBUST

	107.354	Stainless steel filter, push-fit on air intake
	107.281	Ø 38 mm hose connection adapter, 3 output each 14 mm
	113.859	Ø 14 mm air hose
Ø		
$\bigcirc$	101.031	$\varnothing$ 14 mm hose clip for air hose

- High-performance, compact design
- Sound-suppression
- Can be integrated at any position
- Can be used as an external air supply to 1 WELDING PEN R or up to max. 3 DIODE S / PID or max. 3 LABOR S (with 107.281 hose adapter)

#### Technische Daten

Frequency	Hz	50	60
Power	W	250	250
Air volume (20 °C)	l/min	1200	1300
Static pressure	kPa	8.0	10.5
Max. ambient temperature	°C	60	60
Max. air inlet temperature	°C	60	60
Noise emission level	dB(A)	62	62
Protection (IEC 60529)		IP 54	IP 54
Outside diameter air inlet	Ømm	38	38
Outside diameter air outlet	Ømm	38	38
Weight	kg	8.0	8.0
Conformity mark			
Protection class I		(L)	(_)

#### Artikel-Nr.:

Voltage V~	50 Hz 60 Hz	1 × 120	1 × 230	3 × 230 / 400 3 × 440 - 480
Without cord	Article No.:	103.434		103.429
3 m cord / Euro plug	Article No.:		103.432	

### DIODE PID / S: The powerful pair.

There are two options for high-quality work: The closed-loop DIODE PID provides the perfect welding temperature at all times. The DIODE S easily puts you in control with a manual temperature knob.

# External air hand tool DIODE PID / DIODE S



- Operated with MINOR or ROBUST blower or with compressed air
- Digitally controlled and displayed temperatures (DIODE PID)
- Cooled heating element tube
- Suitable for field applications when used in combination with a MINOR blower

#### Technical data

Voltage	V~	120 / 230
Power	W	1600
Temperature	°C	20-600
Size (L $\times \emptyset$ )	mm	265 $\times$ 57, handle $\varnothing$ 40
Weight	kg	1.15 kg (with 3 m cord / 3 m air hose)
Conformity mark		CE
Protection class II		

#### Article No.:

 101.303
 DIODE PID, 230 V / 1600 W, push-fit, with Euro plug

 101.281
 DIODE S, 230 V / 1600 W, push-fit, with Euro plug

 101.304
 DIODE PID, 230 V / 1600 W, screw-on, with Euro plug

 101.282
 DIODE S, 230 V / 1600 W, screw-on, with Euro plug

 101.293
 DIODE S, 120 V / 1600 W for push-fit nozzles, with UK-plug

Additional versions available upon request



Convenient wire welding using the powerful and lightweight DIODE PID.

#### Hand tool and blower

#### **DIODE PID / DIODE S with MINOR**



MINOR blower and DIODE PID with screw-on drawing nozzle. • Ideal for assembly work

Technical data		
Voltage	V~	120 / 230
Power	W	1600
Temperature	°C	20-600
Size (L $\times \emptyset$ )	mm	265 $\times$ 57, handle $\varnothing$ 40
Weight	kg	2.5 kg (with 3 m cord / 1.5 m air hose)
Conformity mark		CE
Protection class II		

#### Article No.:

108.880 DIODE PID with MINOR, 230 V / 1700 W, screw-on, 1.5 air hose, Euro-plug

101.441 DIODE S with MINOR, 230 V / 1700 W, push-fit, 1.5 air hose, Euro-plug

Additional versions available upon request





The MINOR blower as an air suppy for the DIODE PID.

### MINOR: The mobile air supplier.

Don't be deceived by the MINOR's small size and low weight. This blower delivers sufficient air to enable quality work with the DIODE PID / DIODE S or LABOR S.

### Accessories DIODE PID / DIODE S

#### With push-fit nozzle

	100.303	$\varnothing$ 5 mm tubular nozzle, for versions with nozzles, push-fit
A B	106.992 106.993 106.989 106.990 106.991 156.470	Speed welding nozzle, push-fit on Ø 5 mm tubular nozzle 5.7 mm, profilee A 7 mm, profilee B 3 mm 4 mm 5 mm 5 mm bent
	106.996	Tacking nozzle, push-fit on $\varnothing$ 5 mm tubular nozzle
2	143.833	Nozzle adapter for screw-on nozzles
With screw-on nozzle	100.296 100.650 100.689 100.702	Heating element DIODE PID, 230 V /1550 W Heating element DIODE PID, 120 V /1600 W Heating element DIODE S, 230 V / 1550 W Heating element DIODE S, 120 V / 1600 W
	105.622	$\varnothing$ 5 mm tubular nozzle, screw-on
-	106.988	Tacking nozzle, screw-on
D	113.666 113.399 113.876 113.874	<ul> <li>3 mm round drawing nozzle with tacking tip, screw-on</li> <li>4 mm round drawing nozzle, with tacking tip, screw-on</li> <li>3 mm round drawing nozzle without tacking tip, screw-on</li> <li>4 mm round drawing nozzle, without tacking tip, screw-on</li> </ul>
A	113.670	Triangular drawing nozzle, with tacking tip, screw-on, 5.7 mm
B Ser	113.877 106.986 106.987	Without tacking tip, screw-on 5.7 mm, profile A Without tacking tip, screw-on 7 mm, profile B $7 \times 5.5$ mm
4	126.552	4 mm drawing nozzle, screw-on, for fluor plastics
62	141.375	Connection adapter M14 for $\varnothing$ 21.3 mm nozzle with plug

#### Blower

#### **MINOR**



- Lightweight and compact
- Powerful
- Serves as a mobile air supply for the DIODE PID / DIODE S and LABOR S
- Suitable for work on construction sites

Technical data		
Voltage	V~	230
Power	W	100
Air volume (20°C)	l/min	400
Pressure static	Ра	4000 (40 mbar)
Air outlet (external)	mm	14.5
Size (L $\times \emptyset$ )	mm	250 $\times$ 95, handle Ø 64
Weight	kg	1.15 (with 3 m cord)
Conformity mark		CE
Protection class II		

#### Article No.:

 108.747
 MINOR, 230 V / 100 W, with Euro plug

 109.988
 MINOR, 120V / 100W, with UK plug

Additional versions available upon request

## LABOR S: Small and handy.

Developed for laboratory use but also eminently suitable for small welding tasks where access is difficult.



LABOR S, used in combination with MINOR as an external air supply.

## External Air Hand tool

LABOR S			Accessories LAB	OR S	6
				107.144	arnothing 5 mm tubular nozzle, push-fit
	6457			106.992 106.993 106.989 106.990 106.991 156.470	7 mm, profilee B 3 mm
				106.996	Tacking nozzle, push-fit on $\varnothing$ 5 mm tubular nozzle
				143.831	Nozzle adapter for screw-on nozzles
<ul><li>Temperature adjustm</li><li>Very small and handy</li></ul>		ary knob	(here)	107.146	$\varnothing$ 2 mm soldering nozzle
<ul> <li>Ideal for draw welding</li> </ul>		ing		107.151	$\varnothing$ 4 mm soldering nozzle
• Air supply with ROBU	JST blower	r, MINOR (p. 27) or with		107.148	$\varnothing$ 3 × 1.5 mm soldering nozzle, oval
<ul><li>compressed air</li><li>Ideal for mobile use v</li></ul>	when coup	led with MINOR blower		105.622	$\varnothing$ 5 mm tubular nozzle, screw-on
				106.988	Tacking nozzle, screw-on
Technical data			10 M	113.666 113.399	$\emptyset$ 3 mm round drawing nozzle with tacking tip, screw-on $\emptyset$ 4 mm round drawing nozzle,
Voltage	V~	230		113.876	with tacking tip, screw-on $\varnothing$ 3 mm round drawing nozzle
Power Temperature	°C	800 / 900 20 – 600	D		without tacking tip, screw-on
Size (L $\times \emptyset$ )	mm	180, handle Ø 32		113.874	without tacking tip, screw-on
Weight	kg	0.15 (without air hose and without cordl)	A	113.670	Triangular drawing nozzle, with tacking tip, screw-on, 5.7 mm
Conformity mark		CE	B 1	113.877	Without tacking tip, screw-on 5.7 mm,
Approval mark			1	106.986	profile A Without tacking tip, screw-on 7 mm,
Protection class II					profile B 7 × 5.5 mm
Article No.:				126.552	
101.716 LABOR S with co with Euro plug, ai	r hose 3 m			120.332	for fluor plastics
101.754 LABOR with MINO with Euro plug, ai Additional versions available of	r hose 1.5 m	) V / 900 W		101.581	230 V / 800 W heating element



Remove the oxide layer from the welding rod.



With the contour scraper, perfect weld seam pre- and post-processing is achieved.

#### Hot-air hand tools

### **General accessories**

	106.976	28 mm pressure roller (PTFE)		137.855	Leister cutter with four spare blades
				138.902	Hooked blade for LEISTER-cutter (10 dispenser with 10 pcs=100 pcs)
Comments of the second			A A A A A A A A A A A A A A A A A A A	138.539	Straight-edge blade for LEISTER-cutter (10 dispenser with 10 pcs = 100 pcs)
	106.972	Brass pressure roller with ball bearings		151.382	Kehlfix
S				153.009	Plastfix
CALIFORNIA C	152.676	Weld seam template		160.353	Cable cord roller 25 m, with 1 $\times$ CEE 400V and 2 $\times$ EU socket 230V
	157.544	Leister Universal scissors 260 mm		161.152	Cable cord roller 25 m, with 1 $\times$ CEE 400 V and 2 $\times$ T23 CH socket 230 V
10		with special shaft grinding	- The second sec	161.207	Cable cord roller 25 m, with 1 $\times$ CEE 400 V and 2 $\times$ Typ E with ground pin socket 230 V
	154.259	Scraper blade		164.048	Cable cord roller 45 m, 4 $\times$ 230 V, EU socket
			<b>~</b>	160.015	Cable extension cord 15 m PUR 5 x 2.5 mm2, with CEE 400V plug
	154.026	Contour scraper		159.239	Cable extension cord 15 m PUR 3 x 2.5 mm2, with EU plug 230V
/	106.997	$\varnothing$ 6 mm rotary burr for drilling machine, for car repairs			
	116.798	Brass brush			
//	142.647	Brass brush Ø 3 mm			
Z	107.348	Tool rest for TRIAC AT, TRIAC ST, LABOR S			

More at the new accessories catalog at www.leister.com/accessories



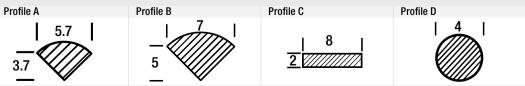


### Welding rods

Article		Profile	Colour	
Welding a	ccessories PE	Pro	S	kg
104.283	HDPE welding rod	A∕		3
104.294	HDPE welding rod	A⊘		3
104.284	HDPE welding rod	в		5
104.299	HDPE welding rod	в		5
106.650	HDPE welding band	C 📼		1
104.300	LDPE welding rod	A⊘		3
161.612	HDPE welding rod	D 🔘		2
116.918	HDPE welding rod	D 🔘		2
Welding a	ccessories PP			
104.287	PP welding rod	A⊘		3
104.301	PP welding rod	A⊘		3
106.642	PPs welding rod, flame resistant	A⊘		3
104.288	PP welding rod	в		5
126.356	PP welding band	C ====		2
161.611	PP welding rod	D 🔘		2
Welding a	ccessories PVC			
104.296	PVC-U welding rod	A⊘		3
104.278	PVC-U welding rod	A⊘		3
106.641	PVC-U welding rod	A⊘		3
104.280	PVC-U welding rod	в		5
104.279	PVC-U welding rod	в		5
109.925	PVC-U welding rod	D 🔘		4
104.302	PVC-P welding rod (soft)	A⊘		3
Welding a	ccessories ABS			
104.295	ABS welding rod	A⊘		3
113.587	ABS welding rod	A⊘		3
107.027	ABS welding band	C ====		1

Article		e	'n	
Welding accessories div.		Profile	Colour	kg
104.297	PA welding rod	A∕		3
104.298	PC welding rod	A⊘		3
104.313	PC welding rod / ABS / ALPHA (Honda)	A⊘		3
104.308	PUR welding rod	A⊘		3
106.654	Xenoy welding band	C ====		2
104.304	PVDF welding rod	A∭		3
104.303	POM welding rod	A∭		3
112.185	PC/PBTX Xenoy welding rod	A∭		3
Test bundles				
107.036	Test bundle bodywork welding rods, each consisting of profile A pieces of 37 cm single marked 6× HDPE, 6× PP, 6× PA, 6× PC, 6× ABS, 6× PCABS / APLHA Honda, 6× PC / PBTP / Xenoy			
107.037	Test bundles standard each consisting of profile A pieces of 37 cm single marked 5× PVC-U, 5× PVC-P, 5× PP, 5× ABS, 5× HDPE, 3× PC, 3× PA, 3× POM, 3× LDPE, 3× PC / ABS / ALPHA Honda, 3× PC / PBTP / Xenoy			
107.040	Test bundle welding band each consisting of profile C pieces of 37 cm single marked 9× HDPE, 8× 2 mm white, 9× PP, 8× 2 mm nature 8× 2 mm white, 9× PC / PBTP / Xenoy grey	al, 9× A <b>c</b> ====	.BS,	

### **Profile sizes**



Dimensions in mm



### Legal Information

#### Contents

We take the greatest care in presenting correct, complete and up-to-date information. However, we can assume no responsibility whatsoever for the information offered in this catalog. We reserve the right to modify or update all information at any time without prior notice.

#### Copyrights and trademarks

All text, images, graphics as well as their arrangement are subject to copyright protection and other laws on the protection of intellectual property. The reproduction, alteration, transmission or publication of this catalog in part or in its entirety, except for personal, non-commercial use, is prohibited in all possible forms.

All the marks featured in this catalog (protected all brand marks, logos and business names) are the property of Leister Technologies AG or third parties and may not be used, permanently downloaded, copied or distributed without prior written consent.

#### Specifications

Specifications are subject to change at any time without prior notice.

© Copyright by Leister.



Have a look on: www.youtube.com/user/leisterswitzerland



Like and share us on: www.facebook.com/leisterworld



Follow us on Twitter: twitter.com/leisterworld



join us on LinkedIn: www.linkedin.com/company/leister-technologies-ag



Leister – the synonym for quality, innovation and technology. >>

> With strong technical and application competence Leister provides standard products and custom engineered solutions to all major industries.^{>>}

> > Recognized as the world-wide leader in developing and producing quality products.

<< The Leister Group, its employees and distribution network are committed to be strong and reliable partners, giving you the opportunity to move your business forward. >>

> Serving all corners of the globe since 1949, with representation in over 100 countries we are local world wide and close to our customers.



R

### www.leister.com

#### Leister Technologies AG Galileo-Strasse 10 CH-6056 Kaegiswil / Switzerland phone: +41 41 662 74 74 fax: +41 41 662 74 16

leister@leister.com Leister Technologies LLC Itasca, IL 60143 / USA

Itasca, IL 60143 / USA phone: +1 855 534 7837 info.usa@leister.com

Leister Technologies Ltd. Shanghai 201 109 / PRC phone: +86 21 6442 2398 leister@leister.cn

Leister Technologies KK Osaka 564-0051 / Japan phone: +81 6 6310 62 00 sales-japan@leister.com

Leister Technologies Benelux BV 3991 CE Houten / Nederland phone: +31 (0)30 2199888 info@leister.nl

Leister Technologies Italia s.r.l. 20090 Segrate / Italia phone: +39 02 2137647 sales@leister.it

Leister Technologies India Pvt 600 041 Chennai / India phone: +91 44 2454 3436 info@leister.in

Leister Technologies Deutschland GmbH D-58093 Hagen / Germany phone: +49-(0)2331-95940 info.de@leister.com 

 Our close worldwide network of more than 130 Sales and

 Service Centres in more than 100 countries.

 Europe:
 Sweden

 Poland
 Chile

Sweden Switzerland Turkey United Kingdom Vatican Albania Armenia Azerbaijan Belarus Bosnia-Herzegovina Bulgaria Croatia Czech Republic Estonia Georgia Hungary Kosovo Latvia Lithuania Macedonia Moldova Montenegro

Andorra

Austria

Belgium

Cyprus

Denmark

Finland

France

Greece

Iceland

Ireland

Luxembourg

Netherlands

Liechtenstein

San Marino

Italy

Malta

Monaco

Norway

Portugal

Spain

Germany

Poland Romania Russia Serbia Slovakia Slovenia Ukraine Americas: Canada Mexico USA Belize Costa Rica El Salvador Guatemala Honduras Nicaragua Panama Argentina Bolivia

Brazil

Chile Colombia Fcuador Peru Venezuela Central Asia: Kazsachstan Kyrgyzstan Tajikistan Turkmenistan Uzbekistan Middle East: Bahrain Iraq Israel Jordan Qatar

Saudi Arabia

U.A.E

Africa: Algeria Botswana Egypt Ivory Coast Kenya Lesotho Libya Malawi Morocco Mozambique Namibia North Sudan South Africa Swaziland Tunisia Zambia Zimbabwe

Asia Pacific: Bangladesh China Hong Kong India Indonesia Japan Korea Macao Malaysia Mongolia Philippines Singapore Sri Lanka Taiwan Thailand Vietnam Oceania:

Oceania: Australia New Zealand

© Copyright by Leister, Switzerland

Your Leister Sales and Service Center: